



TRIUMPH SPEED TRIPLE 1050 2016 TAIL TIDY

Product Reference - 13124

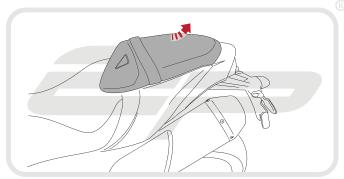
Kit Contents

- A 1 x RH Arm
- B 1 x LH Arm
- D 1 x Cover Plate
- E 1 x LED Light Unit
- F 1 x Wiring Connector
- G 1 x Reflector

- ① 1 x Reflector Bracket
- 1 2 x M6 16 Cap Head Screws
- © 1 x Licence Plate Bracket (J) 2 x M5 12 Countersink Screws
 - (K) 2 x M3 12 Buttton Head Screws
 - © 2 x Male Bullet Connectors
 - 🕅 5 x M5 12 Buttton Head Screws
 - N 5 x Cable Ties



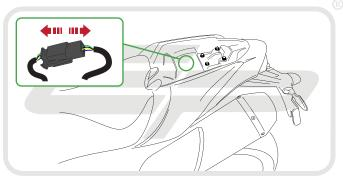








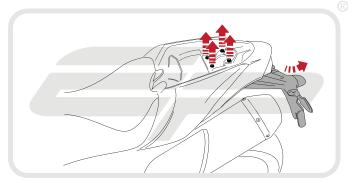








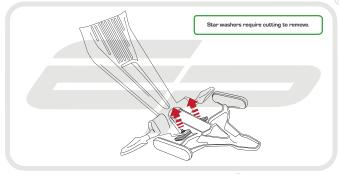








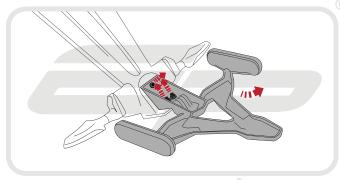













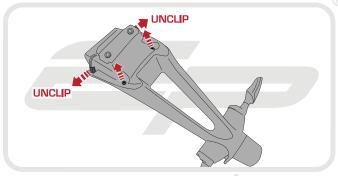








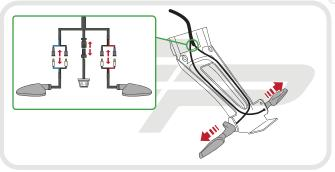








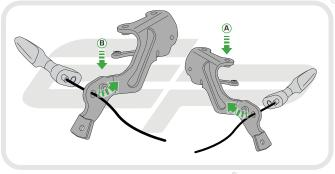






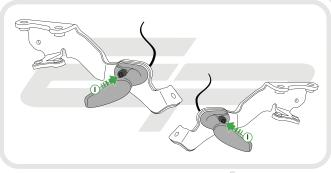






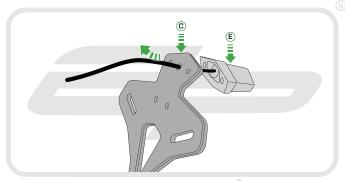








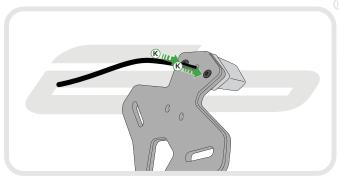








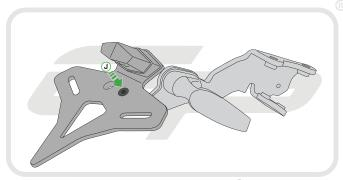








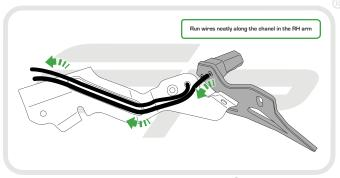








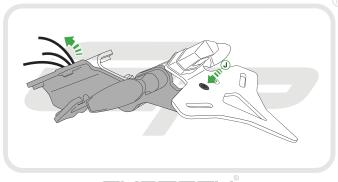








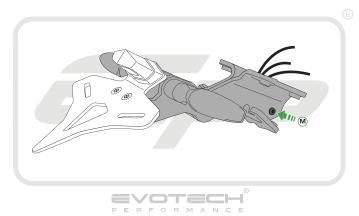




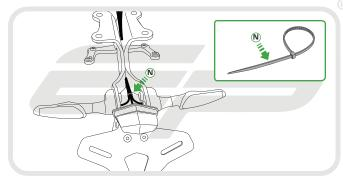








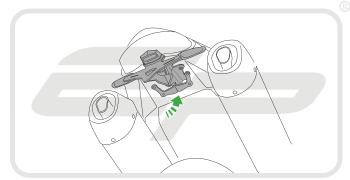








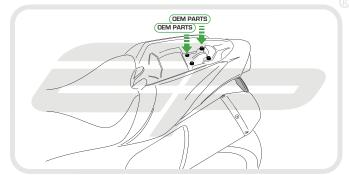








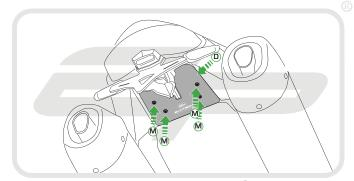








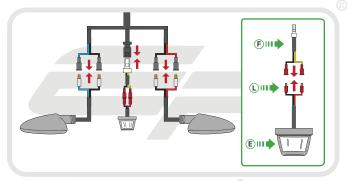























Reflector Bracket Installation









After installation of your tail tidy ensure that the licence plate does not contact the rear tyre when suspension is fully compressed. Ensure all electrics including indicators, tail light, brake light and licence plate light lights are working correctly before riding the motorcycle. It is recommended that periodic inspections are made to ensure that all fixings are fully tightend.





www.evotech-performance.com