

**Installation Instructions** 

## Installation Instructions



## DUCATI SCRAMBLER HEADLIGHT GUARD

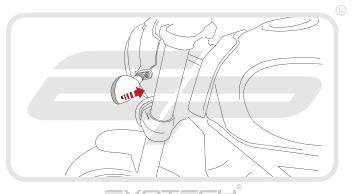
Product Reference - 12904

## Kit Contents

- A 1 x Headlight Guard
- **B** 1 x LH Bracket
- © 1 x RH Bracket
- D 2 x M6 25 Socket Button Head Screws
- © 4 x M4 8 Socket Button Head Screws



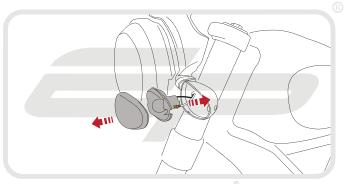








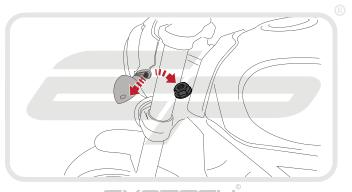






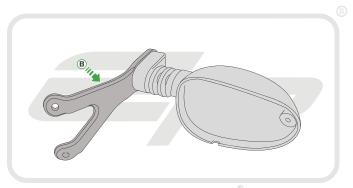








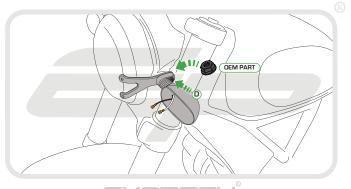






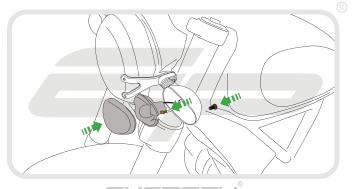




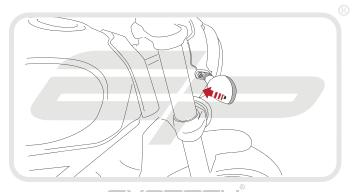








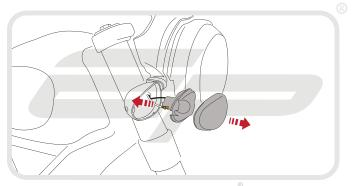








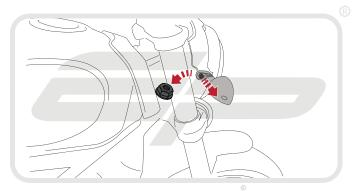








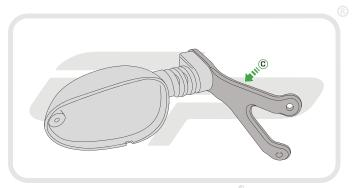








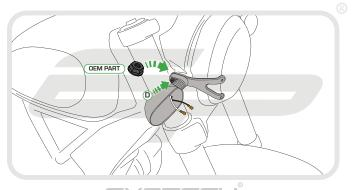






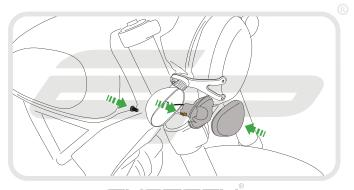








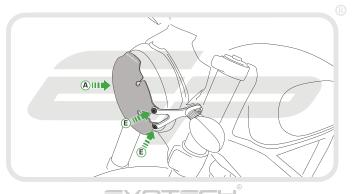






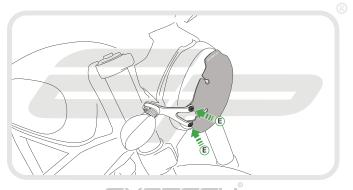
















## N ESSENTIAL CHECKS 🛝



It is recommended that periodic inspections are made to ensure that dirt and debris have not become trapped between the guard and the headlight. Such dirt and debris would reduce the lighting efficiency of the headlight.

It is recommended that periodic inspections are made to ensure that all fixings are fully tightend.





www.evotech-performance.com